

#### THE PROVINCIAL COURT OF BRITISH COLUMBIA

# Semi-Annual Time to Trial Report March 31, 2018

#### 1. Introduction

On September 14, 2010, the Provincial Court of British Columbia released the report "Justice Delayed: A Report of the Provincial Court of British Columbia Concerning Judicial Resources". One recommendation of the Report was to issue regular updates to the Attorney General and the public concerning time to trial in each area of the Court's jurisdiction. The Court now publishes such a report semi-annually.

Time to trial measures the time elapsed until the next available date (in months) that a defined event can be routinely scheduled onto a future court list in a particular location. Time to trial does not reflect when cases are actually set, rather it is an estimate of when court time would be available to schedule a particular activity. This estimate is then compared against the standard established by the Court for that particular activity.

Time to trial data is currently collected from 69 court locations. The current update includes the following information as of March 31, 2018:

- Adult Criminal Weighted Provincial Time to Trial;
- Family Law Act (FLA) Weighted Provincial Time to Trial;
- Child, Family and Community Service Act (CFCSA)<sup>2</sup> Weighted Provincial Time to Trial;
- Civil Small Claims Weighted Provincial Time to Trial;
- Locations with the Longest Time to Trial in each area of the Court's jurisdiction.
- Time to Trial Results by Location

1

<sup>&</sup>lt;sup>1</sup> Does not include fast tracked events, or dates that become available due to cancellations

<sup>&</sup>lt;sup>2</sup> Also known as 'Child Protection'

### 2. Provincial Time to Trial

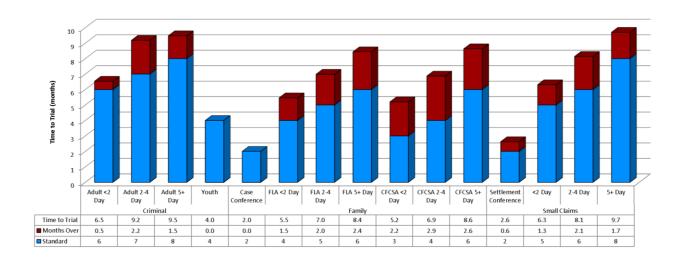
Provincial weighted times to trial increased by an average of 6% between March, 2017 and March 2018. There were four exceptions to this trend:

- Youth Trials decreased to 4.0 months from 4.8
- Short (<2 Day) CFCSA Hearings and Family Case Conferences remained the same, and</li>
- Settlement Conferences decreased slightly (to 2.6 months from 3.0).

Most weighted times to trial results for March 2018 exceeded the Office of the Chief Judge (OCJ) standard. Youth trials and family case conferences were the only two categories to meet the standard. The others varied from 0.5 to 2.9 months over standard.

**Figure 2** shows weighted<sup>3</sup> province-wide times to trial, as well as OCJ standards. The relative size of delays in excess of the OCJ standard can be seen by examining the 'months over' portion, shown in red.

Figure 2 - Provincial Weighted Time to Trial by Jurisdiction and Trial Length



<sup>&</sup>lt;sup>3</sup>All locations in the province were weighted based on fiscal year caseloads. Weighted time to trial is the average time (in months), weighted by caseloads, from the time a request is made to the next available date.

# 3. Weighted Results by Jurisdiction

**Figures 3** to **6** show weighted province-wide times to trial and OCJ standards, by division. These figures also show a comparison between the results as at March 2017 and 2018.

**Figure 3** sets out the number of months between an Arraignment Hearing/Fix Date and the first available court date for typical adult criminal trials of various lengths. These results do not take into account the time between a first appearance in Court and the Arraignment Hearing/Fix Date. Time to an adult criminal trial has increased in all categories since March, 2017.

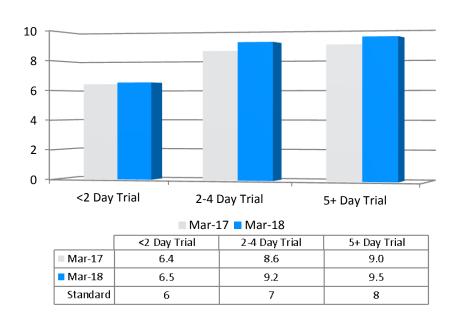
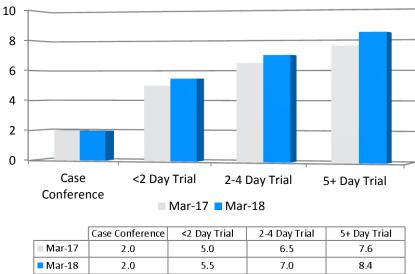


Figure 3 - Weighted Provincial Time to Adult Criminal Trials

Data Source: Judicial Next Available Date Surveys

**Figure 4** (next page) includes two types of proceedings: family case conferences and trials. The time to a family case conference is the number of months between the date a judge directs a conference to be set and the first available date for a family case conference. The time to trial sets out the number of months between a family case conference and the first available court date for typical FLA trials of various lengths. These results do not take into account the time between a first appearance in Court and the family case conference. Results increased in all categories, except for family case conferences, which held steady.

Figure 4 - Weighted Provincial Time to FLA Trials

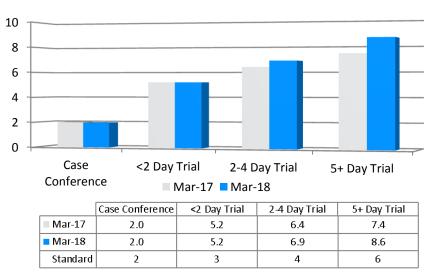


Data Source: Judicial Next Available Date Surveys

Standard

**Figure 5** includes two types of proceedings: family case conferences and trials. The time to a family case conference is the number of months between the date a judge directs a conference be set and the first available date for a family case conference. The time to trial sets out the number of months between the end of a family case conference and the first available court date for a typical CFCSA trials of various lengths. These results do not take into account the time between a first appearance in Court and the case conference. Results increased in all categories, except for a <2 day trial and family case conference, which held steady.

Figure 5 - Weighted Provincial Time to CFCSA Trials



Data Source: Judicial Next Available Date Surveys

**Figure 6** includes two types of proceedings: settlement conferences and trials. The time to a settlement conference is the number of months between the date the last reply or document is filed to ready the case for a settlement conference and the first available date for a settlement conference. The time to trial is the number of months between the end of a settlement conference and the first available court date for typical small claims trials of various lengths. These results do not take into account the time between the filing of a claim and the reply.

None of the small claims trials were within the OCJ standard as at March 31, 2018. Time to a settlement conference is down from where it was last year, however, the small claims trials have increased.

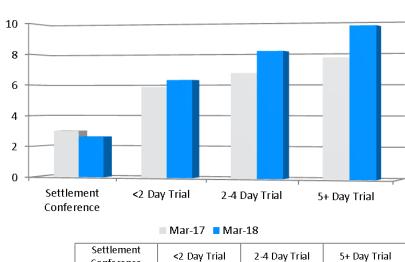


Figure 6 - Weighted Provincial Time to Small Claims Trials

	Settlement Conference	<2 Day Trial	2-4 Day Trial	5+ Day Trial
■ Mar-17	3.0	5.9	6.7	7.7
■ Mar-18	2.6	6.3	8.1	9.7
Standard	2	5	6	8

Data Source: Judicial Next Available Date Surveys

# 4. Top 10 Results

**Figures 7, 8,** and **9** show the ten locations with the longest times to trial for different jurisdictions. Smaller locations are screened out of these calculations, as a longer wait for trial dates is more likely a result of fewer Court sittings in these locations. The OCJ standard is shown across the top and the provincial weighted delay is shown along the bottom.

Figure 7 shows the ten locations exceeding the standard for the longest adult criminal trials.

Figure 7 - Locations with the Longest Delays to Adult Criminal Trials

	<2 Day		2-4 Day		5+ Day	
	6 Months Ma	ΙX	7 Months Max		8 Months Max	
1	Fort St. John	18	Fort St. John	18	Richmond	16
2	Dawson Creek	16	Dawson Creek	16	Surrey	12
3	Richmond	15	Chetwynd	16	Courtenay	11
4	Campbell River	9	Richmond	15	Vancouver Criminal	10
5	Courtenay	9	Surrey	11	Port Coquitlam	10
6	Duncan	8	Courtenay	11	Nanaimo	10
7	Terrace	8	Port Coquitlam	10	Duncan	10
8	Cranbrook	8	Duncan	10	Campbell River	10
9	Merritt	8	Campbell River	10	Western Communities	10
10	Creston	8	Nanaimo	9	Williams Lake	10
	Provincial	6.5		9.2		9.5

**Figure 8** is similar to figure 7, but shows the ten locations with the longest times to trial in the two family jurisdictions.

Figure 8 - Locations with the Longest Delays to Family Trials

	<2 Day FLA		2-4 Day FLA		5+ Day FLA	
	4 Months M	ах	5 Months Max		6 Months Max	
1	Richmond	15	Richmond	15	Richmond	16
2	Cranbrook	8	Port Coquitlam	10	Robson Square	10
3	Duncan	8	Duncan	10	Port Coquitlam	10
4	Williams Lake	8	Robson Square	9	Nanaimo	10
5	Merritt	8	Nanaimo	9	Duncan	10
6	Nanaimo	7	Cranbrook	9	Western Communities	10
7	Fort St. John	7	Merritt	9	Williams Lake	10
8	Quesnel	7	Victoria	8	Surrey	9
9	Chilliwack	6	Kelowna	8	Port Alberni	9
10	Port Alberni	6	Western Communities	8	Quesnel	9
	Provincial	5.5		7		8.4

	<2 Day CFCS	A	2-4 Day CFCSA		5+ Day CFCSA	
	3 Months M	ах	4 Months Max		6 Months Max	
1	Richmond	15	Richmond	15	Richmond	16
2	Duncan	8	Duncan	10	Robson Square	10
3	Williams Lake	8	Robson Square	9	Nanaimo	10
4	Cranbrook	8	Nanaimo	9	Duncan	10
5	Quesnel	7	Port Coquitlam	9	Western Communities	10
6	Nanaimo	6	Cranbrook	9	Williams Lake	10
7	Chilliwack	6	Merritt	9	Surrey	9
8	Fort St. John	6	Victoria	8	Port Coquitlam	9
9	Kitimat	6	Western Communities	8	Quesnel	9
10	Lillooet	6	Williams Lake	8	Kamloops	8
	Provincial	5.2		6.9		8.6

**Figure 9** is similar to figures 7 and 8, but shows the ten locations with the longest times to trial in the small claims jurisdiction.

Figure 9 - Locations with the Longest Delays to Small Claims Trials

	<2 Day Trial		2-4 Day Trial		5+ Day Trial		
	5 Months Ma	х	6 Months Max		8 Months Max		
1	Richmond	15	Richmond	15	Richmond	16	
2	Merritt	9	Robson Square	10	Robson Square	11	
3	Duncan	8	Port Coquitlam	10	Courtenay	11	
4	Cranbrook	8	Duncan	10	Port Coquitlam	10	
5	Williams Lake	8	Nanaimo	9	Nanaimo	10	
6	Clearwater	8	Cranbrook	9	Western Communities	10	
7	Nanaimo	7	Campbell River	9	Duncan	10	
8	Penticton	7	Courtenay	9	Campbell River	10	
9	Quesnel	7	Merritt	9	Williams Lake	10	
10	Pemberton	7	Victoria	8	Pemberton	10	
	Provincial	6.3		8.1		9.7	

# Appendix 1: Time to Trial by Location, Jurisdiction, and Trial Length

Results for all locations for which time to trial information is collected appear below. Results for the Criminal and Small Claims divisions are listed first, followed by results for Family. Locations are listed by region, with the exception of assignment court locations, which are listed together. The OCJ standard is shown for reference. Not all locations for which time to trial information is collected hear all kinds of trials. Grey cells indicate that the trial type in question is not heard at that location.

36 of the 69 court locations for which the Court collects time to trial information are smaller operations. Of the 36 locations, 10 do not have a resident judge, but are staffed and include registry services and 26 have neither resident judge nor registry services. Due to the relatively small number of Court sitting days in these locations, lengthier delays are anticipated for a number of reasons including:

- The inability to accommodate longer trials. These lengthy trials cannot be scheduled for several days in a row as they often can in larger court locations.
- The inability to react to caseload fluctuations which could result in an increase in the amount of cases requiring a trial.

Due to these factors, comparing similar time to trial results between large and small court locations is not particularly useful. Smaller locations are marked with an asterisk in the table below.

		Δ.	dult Crimina	I			Smal	l Claims	
Assignment Court  Fraser Region	Location	<2 Day	2 - 4 Day	5+ Day	Youth	S. Conf	<2 Day	2 - 4 Day	5+ Day
OC.	J Standards	6	7	8	4	2	5	6	8
	Abbotsford		6	8	4	3		6	
	Kelowna		7	8	6	2		7	
	Main Street		8	10					
_	Port Coquitlam		10	10		3		10	10
	Robson Square					3		10	11
	Surrey		11	12	3	2		6	7
	Victoria		8	9	5	3		8	9
5	Chilliwack	6	7	8	5	1	6	7	
Fraser Region	New Westminster	6	8	8	4	3	4	6	
	Castlegar *	4	6		4	3	4	6	
	Clearwater *	8			6	4	8		
Interior Region	Cranbrook	8	9		3	3	8	9	
	Creston *	8	9		2	4	8	9	
	Fernie *	4	5		2	3	4	5	

<sup>&</sup>lt;sup>4</sup> Registry offices are open to public for filing documents, accessing court file information or requesting information on court processes.

8

<sup>&</sup>lt;sup>5</sup> These locations are only open for scheduled courtroom appearances such as hearings and trials

			I	Adult Crimina	ıl			Smal	l Claims	
Region	Location	<21	Day	2 - 4 Day	5+ Day	Youth	S. Conf	<2 Day	2 - 4 Day	5+ Day
OC.	l Standards	ŧ	5	7	8	4	2	5	6	8
	Golden	: 6	5	7		3	3	6	7	
	Grand Forks	: 5	5	7		5	3	5	7	
	Invermere	. 4	ļ	5		3	3	4	5	
	Kamloops	5	5	7	8	4	2	5	7	8
	Lillooet	: 6	5	6		2	4	6	6	
	Merritt	: 8	3	9		5	5	9	9	
	Nakusp	: 5	5	8		5	4	5	8	
Interior Region Cont'd	Nelson		5	7		5	3	5	7	
negion com a	Penticton	7	7	7	7	3	2	7		
	Princeton	: 6	5			2	1	6		
	Revelstoke	: 6	5	7		4	1	6	7	
	Rossland		5	7		5	3	5	7	
	Salmon Arm	6	5	7		5	1	6	7	
	Sparwood	. 4	1	5		2	3	4	5	
	Vernon	4	ļ	5		4	2	4	5	
	100 Mile House	: 5	5	5	6	5	4	5	5	6
	Anahim Lake	: 1	L	4	4	1	1	1	4	4
	Burns Lake	: 4	ı	5	6	3	2	3	5	
	Chetwynd	: 2	2	16		2	2	2	5	
	Dawson Creek	1	6	16		2	2	5	5	
	Fort Nelson	: 2	2	4		2	2	2	4	
	Fort St. James	: 3	3	4	4	2	1	3	4	
	Fort St. John	1	8	18		2	2	6	6	
	Fraser Lake	. 4	ļ	4		4	1	3	4	
	Hazelton	: 3	3	5	6	2	2	3	5	
Northern Region	Houston	: 3	3			3	3	3		
	Kitimat	: 6	5	8	8	5	3	6	8	8
	Kwadacha	: 3	3	3		3				
	MacKenzie	. 4	1	6		4	3	5	7	
	Masset	. 7	7	7	7	3	3	7	7	7
	McBride	: 5	5	7	9	3	5	5	7	9
	Prince George	4	1	8	9	2	2	3	3	
	Prince Rupert	4	1	6	8	4	3	5	6	7
	Queen Charlotte City	: 5	5	6	7	5	3	5	6	7
	Quesnel	7	7	7	9	7	2	7	8	9
	Smithers	13	3	5	6	2	2	3	3	

			A	Adult Crimina	al			Smal	l Claims	
Region	Location		<2 Day	2 - 4 Day	5+ Day	Youth	S. Conf	<2 Day	2 - 4 Day	5+ Day
00	CJ Standards		6	7	8	4	2	5	6	8
	Terrace		8	9	8	5	1	2	8	8
Northern	Tumbler Ridge	*	2	16		2	2	2	5	
Region	Valemount	*	5	7	9	3	5	5	7	9
Cont'd	Vanderhoof	*	3	4	5	2	1	3	4	
	Williams Lake		7	8	10	5	4	8	8	10
	North Vancouver		2	6	7	6	4	4	5	8
Vancouver	Pemberton	*	7	8	8	6	6	7	8	10
Region	Richmond		15	15	16	15	3	15	15	16
	Sechelt		4	6	8	4	4	5	7	8
	Campbell River		9	10	10	3	1	5	9	10
	Courtenay		9	11	11	3	2	5	9	11
	Duncan		8	10	10	8	3	8	10	10
Vancouver Island Region	Nanaimo		7	9	10	3	3	7	9	10
	Port Alberni		6	7	9	3	3	6	7	9
	Port Hardy	*	6	7		3	1	3	7	
	Western Communities		5	8	10	5	3	5	8	10
	Bella Bella	*		5						
OCI	Bella Coola	*		5	6					
	Powell River	*	5	6		2	4			

				FLA			CFCSA	
Assignment Court	Location	FCC	<2 Day	2 - 4 Day	5+ Day	<2 Day	2 - 4 Day	5+ Day
oc	CJ Standards	2	4	5	6	3	4	6
	Abbotsford	2		5	8		5	8
	Kelowna	1		8			7	
	Main Street							
-	Port Coquitlam	2		10	10		9	9
	Robson Square	3		9	10		9	10
	Surrey	1		6	9		6	9
	Victoria	2		8			8	
Fraser	Chilliwack	2	6	7	8	6	7	8
Region	New Westminster	2	4	6	8	4	6	8
	Castlegar *	3	4	6		4	6	
Interior Region	Clearwater *	4	6			6		
	Cranbrook	3	8	9		8	9	

					FLA			CFCSA	
Region	Location		FCC	<2 Day	2 - 4 Day	5+ Day	<2 Day	2 - 4 Day	5+ Day
0	CJ Standards		2	4	5	6	3	4	6
	Creston	*	4	8	9		8	9	
	Fernie	*	3	4	5		4	5	
	Golden	*	3	6	7		6	7	
	Grand Forks	*	3	5	7		5	7	
	Invermere	*	3	4	5		4	5	
	Kamloops		2	5	7	8	5	7	8
	Lillooet	*	3	6	6		6	6	
Interior	Merritt	*	3	8	9		5	9	
Region	Nakusp	*	4	5	8		5	8	
Cont'd	Nelson		3	5	7		5	7	
	Penticton		1	5	5	5	3	3	3
	Princeton	*	1	4			3	3	
	Revelstoke	*	1	4	5		4	5	
	Rossland		3	5	7		5	7	
	Salmon Arm		1	4	5		4	5	
	Sparwood	*	3	4	5		4	5	
	Vernon		2	4	5		4	5	
	100 Mile House	*	4	5	5	6	5	5	6
	Anahim Lake	*	1	1	4	4	1	4	4
	Burns Lake	*	2	3	5	6	3	5	6
	Chetwynd	*	2	2	6		2	5	
	Dawson Creek		1	6	6		5	5	
	Fort Nelson	*	1	2	4		2	4	
	Fort St. James	*	1	3	4	4	2	3	3
	Fort St. John		1	7	7		6	6	
Northern	Fraser Lake	*	1	3	4		2	4	
Region	Hazelton	*	2	2	5		2	5	6
	Houston	*	3	2			2		
	Kitimat	*	3	5	8	8	6	8	8
	Kwadacha	*		3			3	3	
	MacKenzie	*	2	4	5		4	5	
	Masset	*	2	6	7	7	6	7	7
	McBride	*	3	3	5	7	3	5	7
	Prince George		2	2	3	3	2	2	
	Prince Rupert		3	4	5	7	4	5	7

				FLA			CFCSA	
Region	Location	FCC	<2 Day	2 - 4 Day	5+ Day	<2 Day	2 - 4 Day	5+ Day
00	CJ Standards	2	4	5	6	3	4	6
	Queen Charlotte City *	2	4	6	7	4	6	7
	Quesnel	2	7	8	9	7	8	9
	Smithers	2	2	3		2	3	5
Northern Region	Terrace	1	5	8	8	5	8	8
Cont'd	Tumbler Ridge *	2	2	6		2	5	
	Valemount *	3	3	5	7	3	5	7
	Vanderhoof *	1	3	4	4	2	4	4
	Williams Lake	4	8	8	10	8	8	10
	North Vancouver	2	3	4	7	2	5	6
Vancouver	Pemberton *	5	5	8	8	5	7	8
Region	Richmond	1	15	15	16	15	15	16
	Sechelt	3	4	6	8	4	6	8
	Campbell River	1	4	2	6	4	2	6
	Courtenay	3	5	3	6	4	3	6
Vancouver	Duncan	2	8	10	10	8	10	10
Island	Nanaimo	2	7	9	10	6	9	10
Region	Port Alberni	3	6	7	9	5	7	8
	Port Hardy *	1	3	7		3	7	
	Western Communities	3	5	8	10	5	8	10
	Bella Bella *			7				
OCI	Bella Coola *	4						
	Powell River *	2	5	6		5	5	

Results for Summary Proceedings Court (SPC) appear below. The locations within standard are shown in green, with those above in red. The OCJ standard for each jurisdiction is listed across the top.

Time to Trial for Summary Proceeding Court by Location and Jurisdiction

	Adult Criminal		FLA		CFCSA		Small Claims	3
	4 Months		3 Months		2 Months		4 Months	
1	Kelowna	6	Victoria	5	Victoria	5	Victoria	6
2	Vancouver Criminal	5	Robson Square	4	Robson Square	4	Robson Square	5
3	Victoria	5	Port Coquitlam	4	Port Coquitlam	3	Port Coquitlam	4
4	Port Coquitlam	4	Abbotsford	3	Abbotsford	3	Abbotsford	3
5	Surrey	3	Surrey	2	Surrey	2	Surrey	2
6	Abbotsford	3	Kelowna	1	Kelowna	1	Kelowna	1
	All AC Locations	4.2		3.0		3.1		3.8